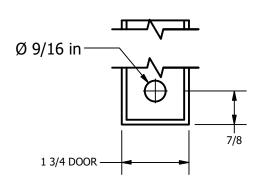


PRODUCT:

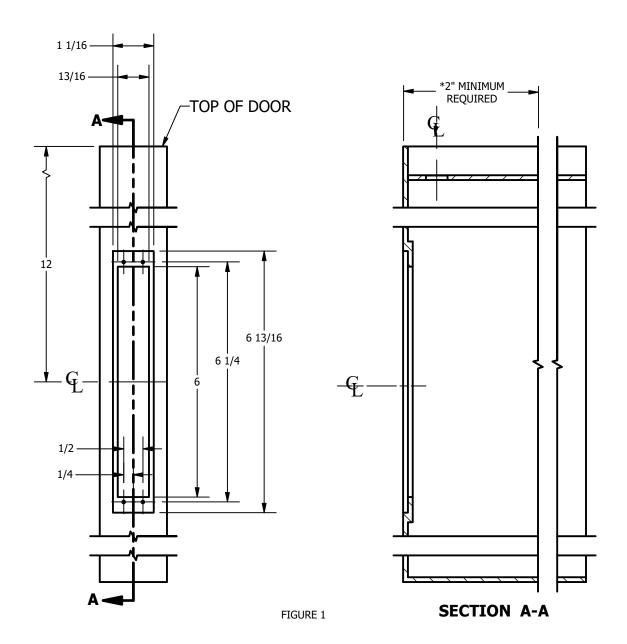
3820 UL HOLLOW METAL DOOR AUTO FLUSHBOLT INSTRUCTIONS



NOTE:

DIMENSIONS SHOWN ARE FOR TOP FLUSH BOLT. FOR BOTTOM FLUSH BOLT INVERT AND MEASURE FROM BOTTOM EDGE OF DOOR. USE TRIMCO 3910 OR 3911 DUST PROOF STRIKE WITH BOTTOM BOLT.

* MINIMUM CLEARANCE REQUIRED.



| TEMPLATE# 19285 | SHEET | 1 OF 3 |
|------------------------|--|--------|
| REVISION# 01 | This template is provided for use only on the job for was requested. Trimco reserves the right to make d | |

APPROVED ON: 5/30/2023

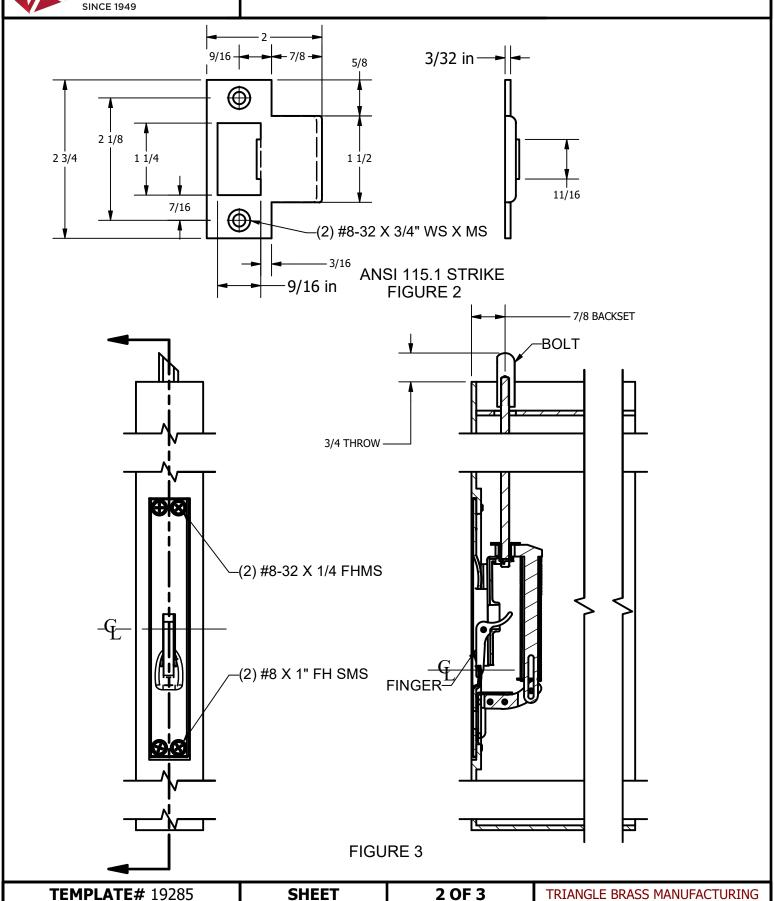
This template is provided for use only on the job for which it was requested. Trimco reserves the right to make design changes without notice. Trimco will not be responsible for errors or damage caused by the use of out-of-date templates.

TRIANGLE BRASS MANUFACTURING 1351 ROCKY POINT DRIVE OCEANSIDE, CA 92056 WWW.TRIMCOHARDWARE.COM



PRODUCT:

3820 UL HOLLOW METAL DOOR AUTO FLUSHBOLT INSTRUCTIONS



REVISION# **01**APPROVED ON: 5/30/2023

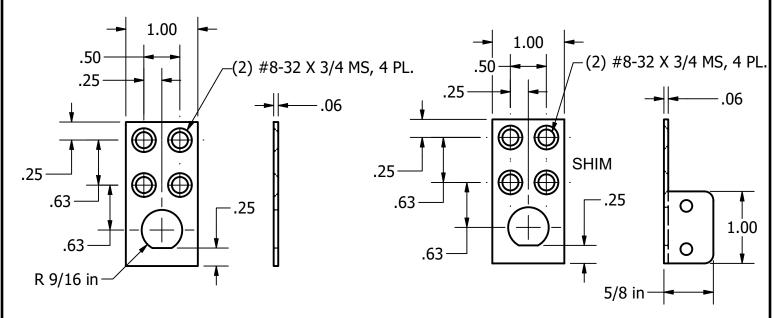
This template is provided for use only on the job for which it was requested. Trimco reserves the right to make design changes without notice. Trimco will not be responsible for errors or damage caused by the use of out-of-date templates.

TRIANGLE BRASS MANUFACTURING 1351 ROCKY POINT DRIVE OCEANSIDE, CA 92056 WWW.TRIMCOHARDWARE.COM





3820 UL HOLLOW METAL DOOR AUTO FLUSHBOLT INSTRUCTIONS



GUIDE DETAILS FIGURE 4

INSTALLATION INSTRUCTIONS

- 1) PREPARE CORNER OF INACTIVE DOOR AS SHOWN IN FIGURE 1. (TOP CORNER SHOWN)
- 2) PREPARE FRAME FOR ANSI STRIKE AS IN FIGURE 2. LOCATE STRIKE TO LINE UP WITH BOLT. INSTALL STRIKE.
- 3) INSTALL TRIMCO 3820 AS SHOWN IN FIGURE 3.
- 4) HANG DOOR.
- 5) ADJUST BOLT TO PROVIDE 1/8" CLEARANCE BETWEEN BOLT AND STRIKE WHEN FULLY RETRACTED. TO ADJUST BOLT, REMOVE GUIDE AND ROTATE BOLT UP OR DOWN AS REQUIRED. REPLACE GUIDE.

| TEMPLATE# 19285 | SHEET | 3 OF 3 | TRIANGLE BRASS MANUFACTURING |
|------------------------|--|--------|---|
| REVISION# 01 | This template is provided for use only on the job for which it was requested. Trimco reserves the right to make design | | 1351 ROCKY POINT DRIVE OCEANSIDE, CA 92056 |
| APPROVED ON: 5/30/2023 | changes without notice. Trimco will not be responsible for errors or damage caused by the use of out-of-date templates. | | WWW.TRIMCOHARDWARE.COM |